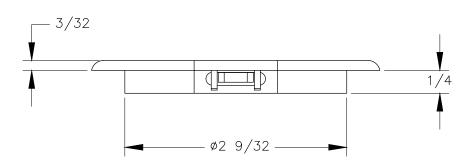
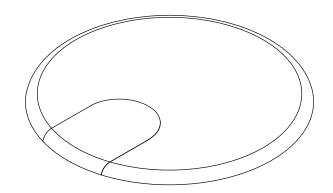
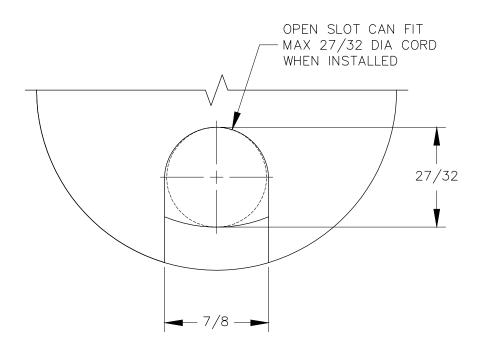


TOP VIEW



DETAIL





FRONT VIEW



P.O. BOX 3333 MANHATTAN BEACH, CA 90266 USA PHONE: 310.318.2491 FAX: 310.376.7650

PROPRIETARY AND CONFIDENTIAL.

ALL DIMENSIONS HAVE A +/- 1/32" TOLERANCE UNLESS OTHERWISE SPECIFIED. WE DO NOT RECOMMEND DRILLING OR CUTTING ANY HOLES BEFORE RECEIVING A PRODUCT OR A PRODUCT SAMPLE. ALL MEASUREMENTS ARE IN INCHES.

PART NAME: EDP2		DRAWN BY: DMC	CFH		REQUESTED BY:	SHEET: 1 OF 1
SCALE: N.T.S.	TOLERANCE: ± 1/32"	DATE: 0000.00.00	DATE: 2018.09.26	8:40am	APPROVED BY:	