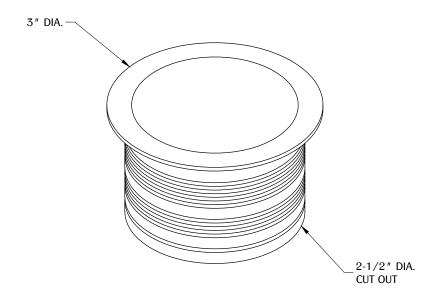
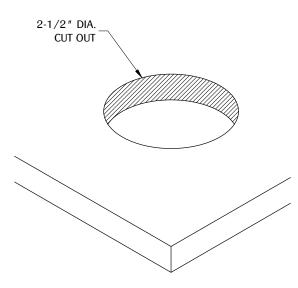
PART #

EDPAD1

310.318.2491 • 800.523.1269 • www.mockett.com

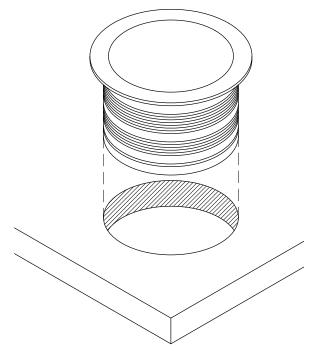


1



Make a cut out on the desired surface. (<u>Note:</u> We do not recommend cutting before receiving part or part sample.)

2



Install EDPAD1 into the cut out and be sure it is fully leveled onto worksurface.

TABLE OF CONTENTS:



. 1x EDPAD1