

April, 2019

3M[™] VHB[™] Tape 5930

Product Description

Finite Element Analysis (FEA) data is available for this product at: 3m.com/FEA

3M[™] VHB[™] Tape 5930 is a 0.032 inch (0.8 mm) thick black double coated acrylic foam tape with PE film liner. The modified acrylic adhesive on both sides bonds to a broad range of high, medium and medium/low surface energy substrates including metals, glass and a wide variety of plastics and paints, including many powder coated paints. The very conformable foam provides good contact between substrates even when they are slightly mismatched. 3M[™] VHB[™] Tape 5930 is part of the 5952 tape family. Each product in this family has modified acrylic adhesive and very conformable foam but varies in thickness, color and liner type.

Product Features

- Fast and easy-to-use permanent bonding method provides high strength and long-term durability
- Virtually invisible fastening keeps surfaces smooth
- Can replace mechanical fasteners (rivets, welding, screws) or liquid adhesives
- Black, 0.032 in (0.8 mm), modified acrylic adhesive and very conformable acrylic foam core bonds to a wide variety of substrates including powder coated paints and irregular surfaces
- Eliminate drilling, grinding, refinishing, screwing, welding and clean-up
- Creates a permanent seal against water, moisture and more by offering better gap filling capabilities
- Pressure sensitive adhesive bonds on contact to provide immediate handling strength
- Allows the use of thinner, lighter weight and dissimilar materials



Technical Information Note

The following technical information and data should be considered representative or typical only and should not be used for specification purposes.

Typical Physical Properties

| Property | Values | | Method | Notes | Attribute Modifier |
|------------------------|----------------------------------|-----------------------|------------|--------------------|-----------------------|
| Color | Black | | | | |
| Tape Thickness | 0.8 mm | 0.032 in | | | |
| Thickness Tolerance | ±15 % | | | | |
| Adhesive Type | Modified Acrylic | | | | |
| Foam Type | Very Conformable Acrylic Foam | | | | |
| Density | 590 kg/m³ | 37 lb/ft ³ | ASTM D3574 | Foam with adhesive | |
| Liner | PE Film | | | | |
| Liner Color | Red (printed) | | | | Primary |
| Liner Thickness | 0.13 mm | 0.005 in | | | |

Typical Performance Characteristics

| Property | Values | i | Metho | Dwell/ odTime | Dwell (Clinnee Units | Temp | Temp F | | nmenta ti 6 ¤bsti | | ngNotes | Test Condition | n |
|-------------------------|-------------|--------------|---------------|-----------------------------|----------------------------|------|-----------|------|-----------------------------|--------------------------|--|-------------------|-----|
| 90° Peel Adhesion | 19 Ib/in | 33 N/cm | ASTM D3330 | | hr | 23C | 72F | 50%R | HStainle Steel | s& mil Alumir Foil | | | |
| Normal Tensile | 480 kPa | 70 Ib/in² | ASTM D897 | 72 hr @ Room Tempe | erature | | | | Alumiı | um | 1 in² (6.45 cm²), Jaw Speed 2 in/min (50.8 mm/min). Peak force to separate is measured. | Room Temperat | ure |

Table continued on next page

3M™ VHB™ Tape 5930

Typical Performance Characteristics (continued)

| Property | Values | | Metho | Dwell. dTime | Dwell Clümee Units | Temp C | Temp F | nmenta ti 6u bstr | | ngNotes | Test Condition |
|--|------------|--------------|---------------|-----------------|--------------------------|-----------|-----------|-----------------------------|----|---|-------------------|
| Overlap Shear Strength | 590 kPa | 85 Ib/in² | ASTM D1002 | @ Room | erature | | | Stainle Steel | SS | 1 in² (6.45 cm²), Jaw speed 0.5 in/min (12.7 mm/min). Peak force to separate is measured. | Room Temperati |
| Short Term Temperat Resistanc | | 300 °F | | | | | | | | No change in room temperature dynamic shear properties following 4 hours conditioning at indicated temperature with 100 g/static load. (Represents minutes, hours in a process type temperature exposure). | |
| Long Term Temperat Tolerance | | 200 °F | | | | | | | | Maximum temperature where tape supports at least 250 g load per 0.5 in² in static shear for 10,000 minutes. (Represents continuous exposure for days or weeks). | |

| Static Shear | Test Condition |
|--------------|------------------|
| 1000 g | Room Temperature |
| 500 g | 66°C (150°F) |
| 250 g | 93°C (200°F) |

Property: Static Shear

Method: ASTM D3654

Substrate: Stainless Steel

notes: Tested at various temperatures and gram loadings. 0.5 in² (3.23 cm²). Will hold listed weight for 10,000 minutes (approximately 7 days).

Available Sizes

| Property | Values | | Attribute Modifier |
|---------------------------|----------|----------|--------------------|
| Standard Roll Length | 65.8 m | 72 yd | |
| Minimum Available Width | 6.4 mm | 0.25 in | |
| Maximum Available Width | 1219 mm | 48 in | |
| Normal Slitting Tolerance | ±0.79 mm | ±1/32 in | |
| Core Size | 76.2 mm | 3 in | ID |

Available Sizes (continued)

Available Sizes:

| ailable Sizes | | | | Maximum Roll Length | | | | |
|-------------------------------|-----------------------------------|------------------------------|------------------------------|---|---|---|--|--|
| Tape Thickness inches (mm) | Standard Length yards (meters) | Minimum Width inches (mm) | Maximum Width inches (mm) | Width 1/4"up to 3/8" (6.4mm up to 9.5mm) yards (meters) | Width >3/8" up to 1/2" (>9.5mm up to 12.7mm) yards (meters) | Width 1/2" and wide (12.7mm and wider) yards (meters) | | |
| < 0.015 (0.4) | 72 (65.8) | 0.5 (13) | 46 (1168) | N/A N/A | N/A N/A | See Note Below | | |
| 0.015/0.016 (0.4) | 72 (65.8) | 0.25 (6) | 48* (1219) | 144 (131.7) | 175 (160.0) | 360 (329.2) | | |
| 0.025 (0.6) | 72 (65.8) | 0.25 (6) | 48* (1219) | 72 (65.8) | 108 (98.8) | 175 (160.0) | | |
| 0.032 (0.8) | 72 (65.8) | 0.25 (6) | 48 (1219) | 72 (65.8) | 108 (98.8) | 175 (160.0) | | |
| 0.040 (1.0) | 36 (32.9) | 0.25 (6) | 48 (1219) | 72 (65.8) | 108 (98.8) | 144 (131.7) | | |
| 0.045 (1.1) | 36 (32.9) | 0.25 (6) | 48 (1219) | 72 (65.8) | 108 (98.8) | 144 (131.7) | | |
| 0.062 (1.6) | 36 (32.9) | 0.25 (6) | 46 (1168) | 72 (65.8) | 72 (65.8) | 108 (98.8) | | |
| 0.090 (2.3) | 36 (32.9) | 0.25 (6) | 46 (1168) | 36 (32.9) | 36 (32.9) | 72 (65.8) | | |

*Exception - 5915 (P) max. width 46 inches (1168 mm); 5925 (P) max. width 47 inches (1194 mm).

Note: 5952 family tapes thinner than 0.015 in (0.4 mm) have max. length 360 yd (329.2 m) for widths 1 in (25 mm) to 8 in (203 mm) and 180 yd (164.6 m) for all other widths.

Converted Parts

In addition to standard and custom roll sizes available from 3M through the distribution network, 3M[™] VHB[™] Tapes are also available in limitless shapes and sizes through the 3M Converter network. For additional information, contact 3M Converter Markets at 1-800-223-7427 or on the web at www.3M.com/converter.

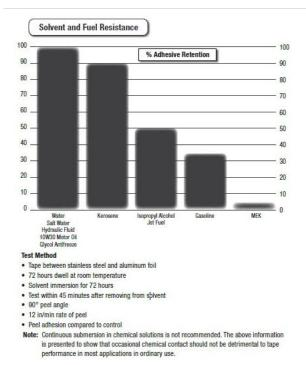
UL746C Listings

| | 3M™ VHB™ Tapes UL746C Listings - File MH 1747 Component - Polymeric Adhesive Systems, E | | ment |
|--|---|---------------------|-----------------------|
| 3M™ VHB™ Tapes/ Product Families | Substrates | Temperat Minimum | ure Rating Maximum |
| 4919F, 4926, 4936, | Ceramic | -35°C | 110°C |
| 4936F, 4941, 4941F, 4947F, 4956, 4956F, 4979F | Aluminum, Galvanized Steel, Stainless Steel, Enameled Steel, Nickel Coated ABS, Glass (with or without Silane Coating) PVC, Glass/Epoxy, PBT, Polycarbonate, Acrylic/Polyurethane Paint, Polyester Paint | -35°C | 90°C |
| | ABS | -35°C | 75°C |
| 4991 | Polycarbonate, Aluminum, Acrylic/ Polyurethane Paint, Polyester Paint | -35° | 90°C |
| 5915, 5915P, 5915WF 5925, 5925P, 5925WF, 5930, 5030P, 5930WF, 5952, 5952P, 5952WF, 5962, 5962P, 5962WF | Polycarbonate, Primer 94 Coated Polycarbonate, Aluminum, Acrylic/ Polyurethane Paint, Galvaniza Steel, Polyusethane Paint, Galvaniza Steel, Polyaster Paint, Epoxy Paint, Silane Coated Glass, Uncoated Glass, Stainless Stoel, Enameled Steel, Glass Epoxy, Polybutylene Terephthalate, Nylon, Polyphenelene Ether (PFE), Acrylic | -35°C | 90°C |
| | Rigid PVC, ABS | -35°C | 75°C |
| 5952, 5952P, 5952WF | Cellulose Acetate Butyrate | -35°C | 90°C |
| RP16 | Aluminum, Silane Coated Glass | -35°C | 90°C |
| | PVC, ABS | -35°C | 75°C |
| RP16, RP25, RP32, RP45, RP62 | Galvanized Steel, Enameled Steel, Nylon, Polycarbonate, Glass Epoxy, Phenolic, PPE/S Blend, PBL, Epoxy Paint, Polyester Paint, Adhasion Promoter 111 Coated Polyester Paint, Acrylic Urethane Paint, Epoxy/ Polyester Paint | -35°C | 90°C |
| RP62 | Stainless Steel, Glass, Acrylic | -35°C | 90°C |
| | PVC, ABS | -35°C | 75°C |

A current list can be found at www.ul.com (select certifications, search file MH17478)

Solvent and Fuel Resistance

Solvent Resistance:



Additional Typical Performance Characteristics

| Property | Values | Method | Test Condition |
|----------------------------------|-----------------------------------|------------|----------------|
| Water Vapor Transmission | See 3M™ VHB™ Tape 5952 g/m²/24 hr | ASTM F1249 | @ 38°C/100% RH |
| Shear Modulus | See 3M™ VHB™ Tape 5952 Pa | | |
| Poisson's Ratio | See 3M™ VHB™ Tape 5952 | | |
| Coefficient of Thermal Expansion | See 3M™ VHB™ Tape 5952 m/m/°C | | |

Electrical and Thermal Properties

| Property | Values | Method | Test Condition |
|---------------------|------------------------|-----------|-------------------------|
| Dielectric Constant | See 3M™ VHB™ Tape 5952 | ASTM D150 | 1 KHz, Room Temperature |
| Dielectric Constant | See 3M™ VHB™ Tape 5952 | ASTM D150 | 1MHz, Room Temperature |
| Dissipation Factor | See 3M™ VHB™ Tape 5952 | ASTM D150 | 1 KHz, Room Temperature |
| Dissipation Factor | See 3M™ VHB™ Tape 5952 | ASTM D150 | 1MHz, Room Temperature |

Table continued on next page

Electrical and Thermal Properties (continued)

| Property | Values | Method | Test Condition |
|----------------------|------------------------------|-----------|------------------|
| Dielectric Strength | See 3M™ VHB™ Tape 5952 V/µm | ASTM D140 | |
| Thermal Conductivity | See 3M™ VHB™ Tape 5952 W/m/K | | |
| Volume Resistivity | See 3M™ VHB™ Tape 5952 Ω-cm | ASTM D257 | Room Temperature |
| Surface Resistivity | See 3M™ VHB™ Tape 5952 Ω/sq | ASTM D257 | Room Temperature |

Design Considerations

Adhesion to the substrate is important in achieving bonding success. Adhesives must flow onto the substrate surfaces in order to achieve intimate contact area and allow the molecular force of attraction to develop. The degree of flow of the adhesive on the substrate is largely determined by the surface energy of the substrate. 3M™ VHB™ 5952 family tapes bond well to high (HSE), medium (MSE), and medium/low (M/LSE) surface energy materials. The image below shows typical materials in these categories.

Achieving good contact is also important. The necessary thickness of tape depends on the rigidity of substrates and their flatness irregularity. While the 3M[™] VHB[™] Tapes will conform to a certain amount of irregularity, they will not flow to fill gaps between the materials. For bonding rigid materials with normal flatness, consider use of tapes with thickness of 45 mils (1.1 mm) or greater. As the substrate flexibility increases thinner tapes can be considered.

Using the right amount of tape is important to handle the expected stresses. Because 3M[™] VHB[™] Tapes are viscoelastic by nature their strength and stiffness is a function of the rate at which they are stressed. They behave stronger with relatively faster rate of stress load (dynamic stresses) and will tend to show creep behavior with stress load acting over a long period of time (static stresses). As a general rule, for static loads, approximately four square inches of tape should be used for each pound (57 cm² of tape per kg) of weight to be supported in order to prevent excessive creep. For dynamic loads a useful design factor is 12 lb/in2 (85 kPa) for most dynamic stresses in general applications.

Allow for thermal expansion/contraction. 3M[™] VHB[™] Tapes can perform well in applications where two bonded surfaces may expand and contract differentially. Assuming good adhesion to the substrates, the tapes can typically tolerate differential movement in the shear plane up to 3 times their thickness.

Bond Flexibility: While an advantage for many applications where allowing differential movement is a benefit, the tape bonds are typically more flexible than alternative bonding methods. Suitable design modifications or periodic use of rigid fasteners or adhesives may be needed if additional stiffness is required.

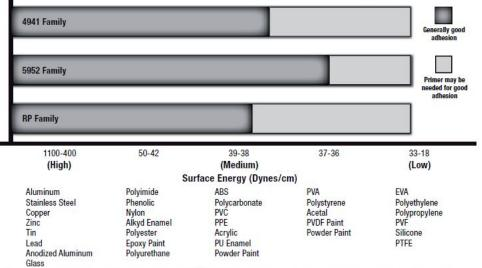
Performance in Severe Cold Temperature can be challenging. Applications which require performance at severe cold temperatures must be thoroughly evaluated by the user if the intended use will subject the tape product to high impact stresses. A technical bulletin "3M™ VHB™ Tape Cold Temperature Performance" (70-0707-3991-0) is available for additional information.

Design Considerations (continued)



This illustration demonstrates the effect of surface energy on adhesive interfacial contact. High surface energy materials draw the adhesive closer for high bond strength.

Relationship of Adhesion and Surface Energy for 3M™ VHB™ Tape Adhesive Families



NOTES: There are a wide variety of formulations, surfaces finishes and surface treatments available on substrate materials which can affect adhesion. This chart is intended to provide only a rough estimate of the adhesion levels which can be expected on some common materials relative to a reference surface such as aluminum. Foam type can affect and/or limit maximum adhesive strength.

Handling/Application Information

Application Techniques

Clean: Most substrates are best prepared by cleaning with a 50:50 mixture of isopropyl alcohol (IPA*) and water prior to applying 3M[™] VHB[™] Tapes. Exceptions to the general procedure that may require additional surface preparation include:

• Heavy Oils: A degreaser or solvent-based cleaner may be required to remove heavy oil or grease from a surface and should be followed by cleaning with IPA/water.

• Abrasion: Abrading a surface, followed by cleaning with IPA/water, can remove heavy dirt or oxidation and can increase surface area to improve adhesion.

• Adhesion Promoters: Priming a surface can significantly improve initial and ultimate adhesion to many materials such as plastics and paints.

• Porous surfaces: Most porous and fibered materials such as wood, particleboard, concrete, etc. need to be sealed to provide a unified surface.

• Unique Materials: Special surface preparation may be needed for glass and glass-like materials, copper and copper containing metals, and plastics or rubber that contain components that migrate (e.g. plasticizers).

Refer to 3M Technical Bulletin "Surface Preparation for 3M™ VHB™ Tape Applications" for additional details and suggestions. (70-0704-8701-5)

*Note: These cleaner solutions contain greater than 250 g/l of volatile organic compounds (VOC). Please consult your local Air Quality Regulations to be sure the cleaner is compliant. When using solvents, be sure to follow the manufacturer's precautions and directions for use when handling such materials.

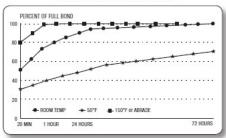
Pressure: Bond strength is dependent upon the amount of adhesive-to-surface contact developed. Firm application pressure develops better adhesive contact and helps improve bond strength. Typically, good surface contact can be attained by applying enough pressure to insure that the tape experiences approximately 15 psi (100 kPa) pressure. Either roller or platen pressure can be used. Note that rigid surfaces may require 2 or 3 times that much pressure to make the tape experience 15 psi.

Temperature: Ideal application temperature range is 70°F to 100°F (21°C to 38°C). Pressure sensitive adhesives use viscous flow to achieve substrate contact area. Minimum suggested application temperature for the 3M[™] VHB[™] Tape 5952 family is 50°F (10°C). Minimum application temperature does vary by 3M[™] VHB[™] tape family and ranges from 32°F to 60°F (0°C to 15°C)

Note: Initial tape application to surfaces at temperatures below these suggested minimums is not recommended because the adhesive becomes too firm to adhere readily. However, once properly applied, low temperature holding is generally satisfactory. To obtain good performance with all 3M[™] VHB[™] Tapes, it is important to ensure that the surfaces are dry and free of condensed moisture.

Time: After application, the bond strength will increase as the adhesive flows onto the surface (also referred to as "wet out"). At room temperature approximately 50% of ultimate bond strength will be achieved after 20 minutes, 90% after 24 hours and 100% after 72 hours. This flow is faster at higher temperatures and slower at lower temperatures. Ultimate bond strength can be achieved more quickly (and in some cases bond strength can be increased) by exposure of the bond to elevated temperatures (e.g. 150°F [66°C] for 1 hour). This can provide better adhesive wetout onto the substrates. Abrasion of the surfaces or the use of primers/ adhesion promoters can also have the effect of increasing bond strength and achieving ultimate bond strength more quickly.

Bond Typical Build vs. Time



Storage and Shelf Life

All 3M[™] VHB[™] Tapes have a shelf life of 24 months from date of manufacture when stored at 40°F to 100°F (4°C to 38°C) and 0-95% relative humidity. The optimum storage conditions are 72°F (22°C) and 50% relative humidity.

Performance of tapes is not projected to change even after shelf life expires; however, 3M does suggest that 3M[™] VHB[™] Tapes are used prior to the shelf life date whenever possible.

The manufacturing date is available on all 3M[™] VHB[™] Tapes as the lot number, typically marked on the core or on a label on the outer roll lap. The lot number, typically a 4 digit code, is a Julian date (Y D D D). The first digit refers to the year of manufacture, the last 3 digits refer to the days after January 1. Example: A lot number of 7266 (or 17266) would translate to a date of manufacture of Sept. 23 (266th day of year) in 2017.

Industry Specifications

UL 746C (File MH 17478)

Trademarks

3M and VHB are trademarks of 3M Company.

References

| Property | Values |
|-------------------------|---|
| 3m.com Product Page | https://www.3m.com/3M/en_US/company-us/all-3m-products/~/3M-VHB- Tape-5930?N=5002385+3293242418&rt=rud |
| Safety Data Sheet (SDS) | https://www.3m.com/3M/en_US/company-us/SDS-search/results/? gsaAction=msdsSRA&msdsLocale=en_US&co=ptn&q=5930 |

Family Group

| | 5906 | 5908 | 5909 | 5915 | 5915P | 5915WF | 5925 | 5925P | 5925WF | 5930 | 5907 |
|---|---|---|---|---|---|---|---|---|---|---|---|
| Liner Color Attribute Modifier: Primary | Clear | Clear | Clear | Red (printed) | White (printed) | Red (printed) | Red (printed) | White (printed) | Red (printed) | Red (printed) | Clear |
| Color | Black | Black | Black | Black | Black | White | Black | Black | White | Black | Black |
| Tape Thickness (mm) | 9494 | 0.25 | 0.3 | 0.4 | 0.4 | 0.4 | 0.6 | 0.6 | 0.6 | 0.8 | 0.2 |
| Adhesive Type | Modified Acrylic |
| Foam Type | Very Conforma ble Acrylic Foam |
| Liner | PET | PET | PET | PE Film | PCK Paper | PE Film | PE Film | PCK Paper | PE Film | PE Film | PET |
| Liner Thickness (mm) | 0.08 | 0.08 | 0.08 | 0.13 | 0.1 | 0.13 | 0.13 | 0.1 | 0.13 | 0.13 | 0.08 |

ISO Statement

This Industrial Adhesives and Tapes Division product was manufactured under a 3M quality system registered to ISO 9001 standards.

Information

Technical Information: The technical information, guidance, and other statements contained in this document or otherwise provided by 3M are based upon records, tests, or experience that 3M believes to be reliable, but the accuracy, completeness, and representative nature of such information is not guaranteed. Such information is intended for people with knowledge and technical skills sufficient to assess and apply their own informed judgment to the information. No license under any 3M or third party intellectual property rights is granted or implied with this information.

Product Selection and Use: Many factors beyond 3M's control and uniquely within user's knowledge and control can affect the use and performance of a 3M product in a particular application. As a result, customer is solely responsible for evaluating the product and determining whether it is appropriate and suitable for customer's application, including conducting a workplace hazard assessment and reviewing all applicable regulations and standards (e.g., OSHA, ANSI, etc.). Failure to properly evaluate, select, and use a 3M product and appropriate safety products, or to meet all applicable safety regulations, may result in injury, sickness, death, and/or harm to property.

Warranty, Limited Remedy, and Disclaimer: 3M warrants for 24 months from the date of 3M shipment that 3M[™] VHB[™] Tape will be free of defects in material and manufacture. 3M MAKES NO OTHER WARRANTIES OR CONDITIONS, EXPRESS OR IMPLIED, INCLUDING, BUT NOT LIMITED TO, ANY IMPLIED WARRANTY OR CONDITION OF MERCHANTABILITY, FITNESS FOR A PARTICULAR PURPOSE, OR ARISING OUT OF A COURSE OF DEALING, CUSTOM, OR USAGE OF TRADE. This warranty does not cover damage resulting from the use or inability to use 3M[™] VHB[™] Tape due to misuse, workmanship in application, or application or storage not in accordance with 3M recommended procedures (except to the extent 3M approves and issues a specific application warranty, for which the customer must apply, receive 3M approval, and meet all applicable warranty and process requirements, the additional details, terms, and conditions of which are available from 3M). If a 3M product does not conform to this warranty, then the sole and exclusive remedy is, at 3M's option, replacement of the 3M product or refund of the purchase price.

Limitation of Liability: Except for the limited remedy stated above, and except to the extent prohibited by law, 3M will not be liable for any loss or damage arising from or related to the 3M product, whether direct, indirect, special, incidental, or consequential (including, but not limited to, lost profits or business opportunity), regardless of the legal or equitable theory asserted, including, but not limited to, warranty, contract, negligence, or strict liability.



3M United States 3M Center St. Paul, MN 55144-1000 800-362-3550 www.3M.com